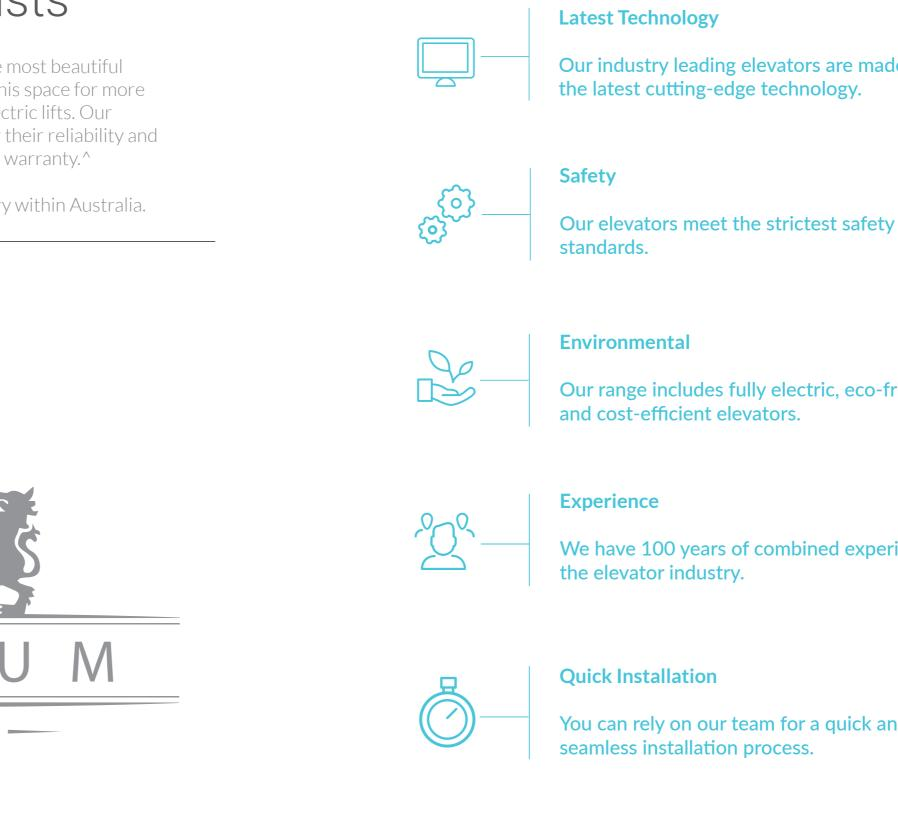
### Next Level ELEVATORS

# ELTEC VOLARE

### The Elevator Specialists

We're passionate about supplying Australians with the most beautiful and functional all-electric elevators. As innovators in this space for more than 10 years' we have exclusive access to the best electric lifts. Our superior, more environmental elevators are known for their reliability and our residential range comes with an impressive 7-year warranty.

Join us as we continue to redefine the elevator industry within Australia.







From manufacturing, through to installation and ongoing maintenance; we provide a complete elevator service.

Our industry leading elevators are made with

Our range includes fully electric, eco-friendly,

We have 100 years of combined experience in

You can rely on our team for a quick and

#### **Residential Elevator**

## Eltec Volare

One of the most affordable and economical lifts on the Australian market. This revolutionary elevator comes complete with a unique, cost effective and easy to install shaft. This product is stocked locally, helping minimise wait times.



### Customise Your Elevator

Select from a range of beautiful internal cabin surfaces, which include a curated range of solid colours and embossed woodgrain finishes.




#### VIEW ALL OPTIONS ONLINE

General Specification Information

Regulations	Australian
Drive system	VVVF all electri
Country of Origin	Manufactured i
Capacity	300KG (wheeld
Maximum Travel	7.5m
Number of stops	4
Maximum Speed	0.25m/s
Pit Depth	140mm
Headroom	2400mm
Electronics Cabinet	Control Box: 25
Power	Single Phase / 2

c traction system
n Italy
hair capacity)
66w x 168d x 1982h
230v 10A



### AU Shaft

The AU Shaft is one of the most affordable and easy to install lift shafts within Australia. This innovative product comes inclusive with the Eltec Volare.





#### Affordable

The cost of the AU Shaft is included in the cost of the Eltec Volare elevator. This is unprecedented within the industry and makes it one of the most affordable elevators of its kind on the market.

#### Configurable

according to various needs; up to a maximum height of 10 metres.

### **Adaptable**

Ingenious and simple fixing system which allows you to adapt the tower on site, directly to its surrounds.

### **Effortless Surfacing**

The AU Shaft is designed to be covered with panels in either wood or strengthened plasterboard. This allows for the easy customisation of external walls.

### **Easy Installation**

The special aluminium frame provides exceptional strength whilst remaining lightweight and easy to manoeuvre. The clever modular system makes for a quick and seamless installation process.



 $\square$  $\overline{\mathbf{Q}} =$ 

The size of the structure can be adjusted

### Eltec Volare

3 stop Eltec Volare featuring Steel Swing Door in a white finish.



.

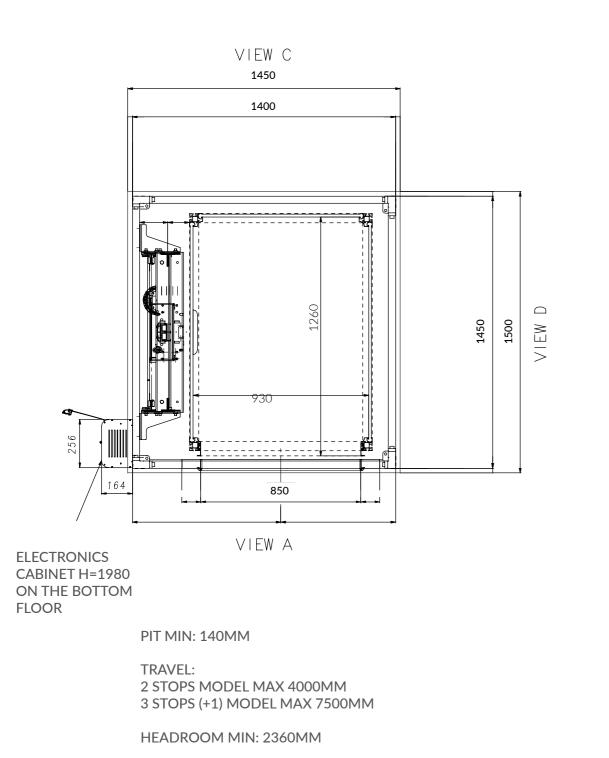


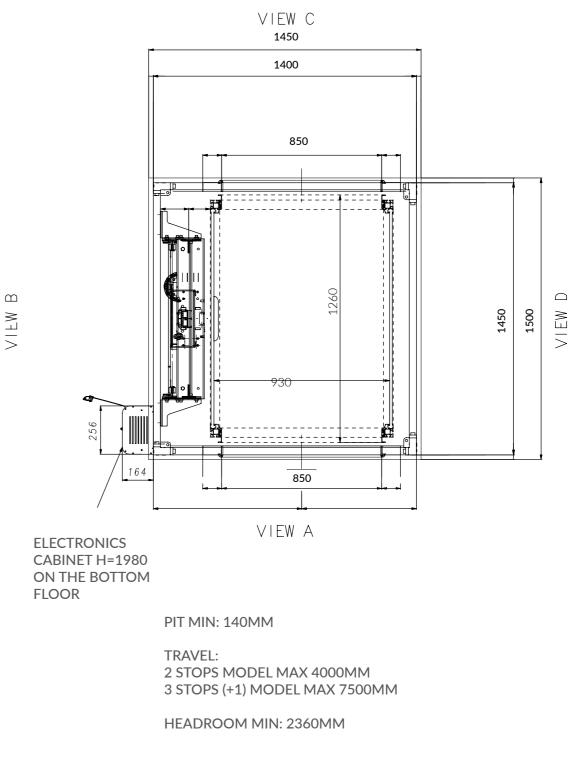
## Single Entrance

The following specification details are for the Eltec Volare with a single entry configuration. Please note: these specifications are for general use only.

## Through Entrance

The following specification details are for the Eltec Volare with a through entrance configuration. Please note: these specifications are for general use only.





Ш

### Eltec Volare

2 stop Eltec Volare featuring Reverse Swing Door in a white finish.





#### **Melbourne Showroom**

456 Smith Street Collingwood VIC 3066

#### Queensland

**Sydney Showroom** 19/19 McCauley Street Matraville NSW 2036

PO Box 6347 Meridan Plains QLD 4551